





Demolition and Sorting Grab with integrated CW30 Adapter D15H-P

Special and Custom Solutions









The integrated adapter CW30 on the demolition and sorting grab D15H-P by **KINSHOFER** has crucial advantages over the bolt-on type:

ADVANTAGES:

- ▶ Weight savings of up to 100 kg / 220 lbs
- ▶ Desired tilted position of 8° achieved
- ▶ The integrated adapter is 50 mm / 1.97 in lower than the bolt-on type of the standard version
- > no dirt can enter from above into the rotation as it is completely sealed from above



TECHNICAL DATA:

Operating weight: 10 - 15t / 22,000 - 33,000 lbs

Operating pressure: open/close: 32 MPa (320 bar) / 4,610 psi


rotate: 17 MPa (170 bar) / 2,450 psi

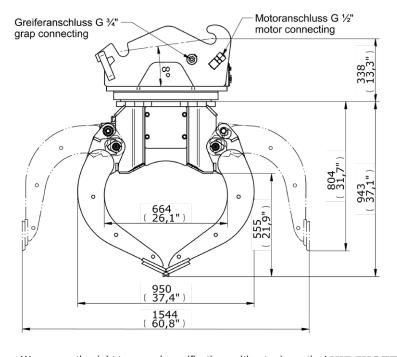
Axial load max.: 4,000 kg / 8,800 lbs

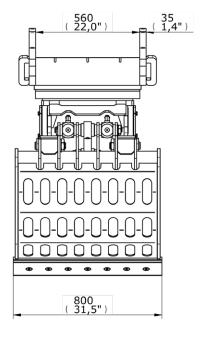
Torque: 3,850 Nm at 14 MPa (140 bar) / 2,840 ft.lbs at 2,016 psi

5,000 Nm at 17 MPa (170 bar) / 3,688 ft.lbs at 2,450 psi

Weight: approx. 750 kg / 1,650 lbs







We reserve the right to amend specifications without prior notice! **KINSHOFER** GmbH, D-83607 Holzkirchen, Germany

KINSHOFER Branches

Headquarters Germany:
KINSHOFER GmbH
Raiffeisenstrasse 12
83607 Holzkirchen
Germany
Tel.: +49 (0) 8021 88 99 0
Email: info@kinshofer.com
www.kinshofer.com



